# FY2020 FINANCIAL RESULTS ENDED MARCH 31, 2021



Kenji Yasukawa, Ph.D. President and CEO Astellas Pharma Inc. April 27, 2021

# CAUTIONARY STATEMENT REGARDING FORWARD-LOOKING INFORMATION

In this material, statements made with respect to current plans, estimates, strategies and beliefs and other statements that are not historical facts are forward-looking statements about the future performance of Astellas Pharma. These statements are based on management's current assumptions and beliefs in light of the information currently available to it and involve known and unknown risks and uncertainties. A number of factors could cause actual results to differ materially from those discussed in the forward-looking statements. Such factors include, but are not limited to: (i) changes in general economic conditions and in laws and regulations, relating to pharmaceutical markets, (ii) currency exchange rate fluctuations, (iii) delays in new product launches, (iv) the inability of Astellas to market existing and new products effectively, (v) the inability of Astellas to continue to effectively research and develop products accepted by customers in highly competitive markets, and (vi) infringements of Astellas' intellectual property rights by third parties.

Information about pharmaceutical products (including products currently in development) which is included in this material is not intended to constitute an advertisement or medical advice.



# **AGENDA**

FY2020 Consolidated Financial Results
FY2021 Forecasts

II Initiatives for Sustainable Growth

Review of Corporate Strategic Plan 2018



# FY2020 FINANCIAL RESULTS

(billion yen)	FY2019	FY2020	Change	Change (%)	FY2020 FCST	Achieve- ment
Revenue	1,300.8	1,249.5	-51.3	-3.9%	1,256.5	99.4%
Cost of sales	276.7	246.1	-30.7	-11.1%		
% of revenue	21.3%	19.7%	-1.6 ppt			
SG&A expenses	499.3	504.3	+5.0	+1.0%		
R&D expenses	224.2	224.5	+0.3	+0.1%	233.5	96.1%
Amortisation of intangible assets	21.2	23.8	+2.6	+12.3%		
Core operating profit	277.8	251.4	-26.4	-9.5%	251.0	100.1%
<full basis=""></full>						
Other income	12.2	7.6	-4.5	-		
Other expense	45.9	123.0	+77.0	-		
Operating profit	244.0	136.1	-107.9	-44.2%	210.5	64.6%
Profit before tax	245.4	145.3	-100.0	-40.8%	209.5	69.4%
Profit	195.4	120.6	-74.8	-38.3%	169.5	71.1%



# FY2020 FINANCIAL RESULTS: YEAR-ON-YEAR COMPARISON

- Revenue and Core operating profit decreased, YoY
  - ✓ Sales of growth drivers steadily increased
  - ✓ Sales decreased due to termination of sales and distribution in Japan and loss of exclusivity
  - ✓ Negatively impacted by COVID-19 mainly during Q1/FY2020
  - ✓ SG&A expenses slightly increased, and R&D expenses were almost flat
- Full basis: Operating profit and Profit decreased, YoY
  - ✓ Booked impairment losses on intangible asset as other expense:
    - Termination of development for ASP8374 (Q2/FY2020: 30.2 billion yen)
    - Decrease in asset value due to review of AT132 development plan (Q4/FY2020: 58.8 billion yen)



# FY2020 FINANCIAL RESULTS: COMPARISON WITH FORECAST

- Revenue was slightly behind forecast, but achieved when adjusted to exclude FX impact.
  - Core operating profit achieved
  - ✓ FX impact (Revenue: -11.8 billion yen, Core OP: -6.5 billion yen)
  - ✓ Steady performance for main oncology products
  - ✓ In China, revenue was behind forecast due to delayed reimbursement start and the impact of Volume Based Procurement
  - ✓ R&D expenses were slightly behind forecast
- Full basis: Operating profit and Profit were behind forecast
  - ✓ Booked impairment losses on intangible asset, not included into full-year forecast
    - Decrease in asset value due to review of AT132 development plan (Q4/FY2020: 58.8 billion yen)

## FY2020 FINANCIAL RESULTS: REVENUE

## Main oncology products continue to grow strongly

### FY2020 actual (billion yen)

YoY
-----

XTANDI	458.4	+58.4
XOSPATA	23.8	+9.6
PADCEV	12.8	+11.0
Evrenzo	1.1	+0.9
mirabegron	163.6	+2.0
New products in Japan	70.5	+9.3



Consolidated revenue for FY2020: -51.3 billion yen, YoY

#### Main decrease items:

- ✓ Sales decreases due to termination of sales and distribution in Japan (-36.3 billion yen) and loss of exclusivity (-55.7 billion yen)
- ✓ Negatively impacted by COVID-19 mainly during Q1/FY2020



# FY2020 FINANCIAL RESULTS: BUSINESS UPDATE FOR MAIN PRODUCTS

in Japan

XTANDI	Global sales excl. FX impact achieved full-year forecast. US sales were slightly behind forecast due to COVID-19 (slowdown of new patients' diagnosis and treatment initiation), but demand grew approx. 20% YoY and continued growth is expected. In China, reimbursement for M1 CRPC indication has started from Mar 2021
XOSPATA	Sales in US and EU steadily expanded and global sales exceeded full-year forecast. Launched in Singapore (Feb 2021) and China (Apr 2021). Reimbursement has started in Italy from Mar 2021 in addition to UK and Germany
PADCEV	Revenue grew steadily through rapid market penetration and achieved full-year forecast on a local currency basis. EV-301 study results published in New England Journal of Medicine. The NCCN updated its guidelines, changing PADCEV's listing from a Category 2A to a Category 1 recommendation. This category is for treatment with the highest level of evidence
Evrenzo	Following expansion of the indication in Japan to include patients who are not dialysis dependent in Nov 2020 and the subsequent lifting of the 2-week prescribing restriction in Dec 2020, sales have steadily increased, driven by large scale adoption in new institutions. Evrenzo is now the market leading HIF-PHI in Japan
mirabegron	Global sales increased slightly behind full-year forecast due to demand impact of COVID-19. In China, NRDL reimbursement started from Mar 2021. The FDA granted pediatric exclusivity for Myrbetriq, resulting in an additional 6-month period of market exclusivity in US
New products	Sales of EVENITY and Suglat-Family increased, but progress against forecast was behind due to the impact of

COVID-19 such as restrictions on promotion activities, reduction of hospital/clinic visits by patients, etc.



# FY2021 FORECAST

(billion yen)	FY2020 actual	FY2021 forecast	Change (%)
Revenue	1,249.5	1,323.0	+5.9%
SG&A expenses	504.3	541.0	+7.3%
R&D expenses	224.5	242.0	+7.8%
Core operating profit	251.4	270.0	+7.4%
Core profit	209.9	213.0	+1.5%
<full basis=""></full>			
Operating profit	136.1	265.0	+94.8%
Profit	120.6	209.0	+73.3%



## FY2021 FORECAST: OVERVIEW

- Revenue and Profit to increase in FY2021
   Core OP margin for FY2021 to be 20%
- Main products and new products continue to grow.
   Growth to more than offset the impact of the LOE, termination of sales and distribution, transfer of products and NHI price revision
  - ✓ Increase factors: XTANDI, XOSPATA, PADCEV, Evrenzo, mirabegron
  - ✓ Decrease factors: Vesicare Japan, MYCAMINE/Funguard, termination of sale and distribution, transfer of products (Celecox, Lipitor, Eligard, legacy products in EU, etc.), reversal of product transfer value (Dificlir, Protopic), NHI price revision in Japan
- Resource allocation to key strategic areas such as R&D investment for Primary Focus and launch costs for new products, while reviewing costs not contributing to competitiveness and increase of value
- Dividends per share: Forecasted 8 yen increase to 50 yen



# FY2021 FORECAST: MAIN GROWTH DRIVERS

	FY2021 Forecast	FY2021 initiatives and growth factors
XTANDI	<b>557.2</b> billion yen +98.8, YoY (+21.5%)	<ul> <li>Drive market share in earlier stages of prostate cancer</li> <li>Expand sales in the additional indication (M1 CSPC) in Established markets and International markets</li> <li>Continued growth in China with M1 CRPC reimbursed launch</li> </ul>
XOSPATA	<b>36.7</b> billion yen +12.8 (+53.8%)	<ul> <li>Maintain market leadership US/Japan and drive market share growth in other markets</li> <li>Expect sales contribution from China launched in Apr 2021</li> <li>Increase product awareness and FLT3 testing rates</li> </ul>
PADCEV	20.1 billion yen +7.3 (+57.1%)	<ul> <li>Solidify the position as the preferred treatment option in the current indication in US. Expect to penetrate new patient segment with additional indication</li> <li>Successfully launch in Japan and Established markets</li> </ul>
Evrenzo	<b>8.6</b> billion yen +7.4 (+661.0%)	<ul> <li>Drive class growth in Japan whilst maintaining leadership within the HIF-PHI class</li> <li>Successfully launch in Established markets and International markets</li> </ul>



# **AGENDA**

FY2020 Consolidated Financial Results
FY2021 Forecasts

II Initiatives for Sustainable Growth

Review of Corporate Strategic Plan 2018



## KEY POST-POC PROJECTS: STATUS UPDATE

(<u>Underlined</u>: Updates since Q3/FY2020 Financial Results Announcement in Jan 2021)

### enzalutamide

#### M0 CRPC

 EU: <u>CHMP positive opinion received</u> in Jan 2021 for label update to include the OS data

#### M1 CSPC

- **EU**: CHMP positive opinion received in Mar 2021
- · China: Phase 3 study ongoing

#### M0 CSPC

Phase 3 study ongoing

## gilteritinib

#### R/R AML

 China: Conditional approval obtained in Jan 2021 (full approval contingent on COMMODORE study data).
 Phase 3 COMMODORE study stopped due to efficacy based on the planned interim analysis

#### **Earlier-stage AML**

· Phase 3 studies ongoing

## enfortumab vedotin

#### **mUC**

- Pretreated:
  - Filed in US (2 sBLAs) in Feb 2021, and in EU and JP in Mar 2021. Data of EV-301 study data presented at ASCO GU 2021 and published in NEJM. EV-201 study Cohort 2 data presented at ASCO GU 2021
- Previously untreated (first line; combo with pembrolizumab):
   Phase 3 study ongoing
- China: Currently under preparation to start clinical studies

#### MIBC (combo with pembrolizumab)

· Phase 3 studies ongoing

#### Other solid tumors

· Phase 2 study ongoing

#### zolbetuximab

#### Gastric & GEJ adenocarcinoma

· Phase 3 studies ongoing

#### Pancreatic adenocarcinoma

Phase 2 study ongoing

### roxadustat

#### Anemia associated with CKD

• **EU:** Filed in Apr 2020

#### Chemotherapy-induced anemia

Phase 2 study ongoing

### fezolinetant

### VMS associated w/ menopause

- US & EU: Phase 3 studies ongoing. <u>Primary endpoints (12w DB period topline results) met in both Phase 3 pivotal studies, SKYLIGHT 1 and 2</u>
- · Asia: Phase 3 studies ongoing

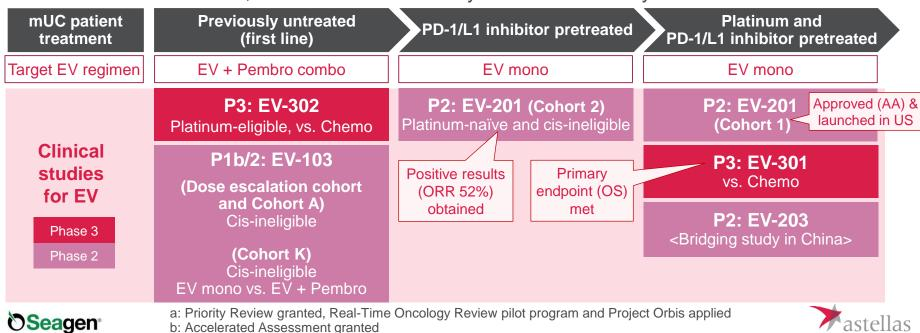
## AT132 (resamirigene bilparvovec) XLMTM

 Clinical trial re-start activities underway. Discussions planned on the path forward toward global registration filings

# ENFORTUMAB VEDOTIN (EV) (1/2): mUC PROGRAM REGULATORY STATUS

## Filed in US, EU and Japan

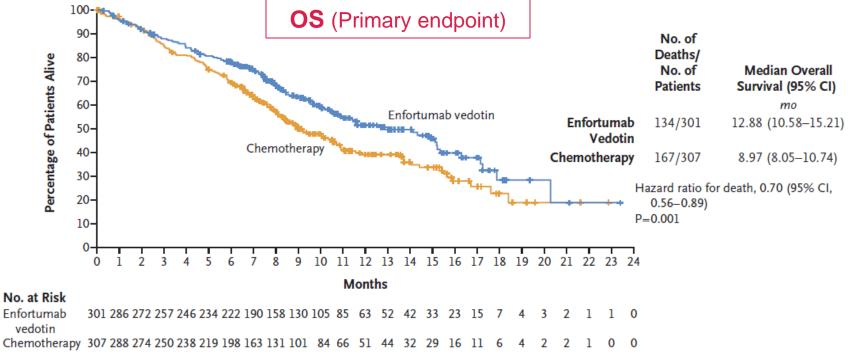
- US: Filed (2 sBLAs) in Feb 2021 and PDUFA set on Aug 17, 2021 a
  - 1. To convert "Accelerated Approval" to "Regular Approval", based on EV-301 study results
  - 2. To expand the indication to include mUC, PD-1/L1 inhibitor pretreated and cis-ineligible, based on EV-201 study Cohort 2 results
- EU: Filed in Mar 2021, based on EV-301 study results b
- JP: Filed in Mar 2021, based on EV-301 study and EV-201 study results



# ENFORTUMAB VEDOTIN (EV) (2/2): mUC PROGRAM PHASE 3 EV-301 STUDY RESULTS

In patients with advanced UC who had previously received platinum-based chemotherapy and a PD-1/L1 inhibitor,

- ✓ EV monotherapy showed superior OS, compared with chemotherapy
- ✓ Safety profile was consistent with prior EV studies







# PROGRESS IN FOCUS AREA APPROACH: GENETIC REGULATION



To build our position as a global leader in the field of genetic regulation

## "Astellas Gene Therapies" as Gene Therapy Center of Excellence of Astellas

- Established (effective Apr 1, 2021), integrating our wholly owned subsidiary, Audentes Therapeutics, to achieve more effective and efficient operations for gene therapy programs
- Consists of three divisions specializing in gene therapies including research and technical operations, medical and development, and commercial

#### Status of AT132 for XLMTM

- ASPIRO study re-start activities underway
  - ✓ To resume dosing at the lower dose of AT132 in Q1/FY2021
- Discussions planned on the path forward toward global registration filings
  - ✓ Next meeting with FDA planned in Q1/FY2021
  - ✓ Meeting with EMA planned in Q2/FY2021

### **Status of AT845 for Pompe disease**

- First-in-human Phase 1/2 FORTIS study in adult patients with late onset Pompe disease started
  - ✓ First subject dosed in Mar 2021



## **KEY EVENTS EXPECTED IN FY2021**

Regulatory decision	enzalutamide	M1 CSPC (EU)
	enfortumab vedotin	mUC, PD-1/L1 inhibitor pretreated and cisplatin ineligible (US <sup>a</sup> ) mUC, platinum and PD-1/L1 inhibitor pretreated (US <sup>a,b</sup> , EU <sup>c</sup> ) mUC, progressed after anti-cancer medication (JP)
	roxadustat	Anemia associated with CKD (EU)
Regulatory submission	gilteritinib	R/R AML (China <sup>d</sup> )
Data readout	fezolinetant	52-week safety results from Phase 3 SKYLIGHT 1, 2 and 4 studies

Please refer to R&D pipeline list for details including target disease

- a: Priority Review granted, Real-Time Oncology Review pilot program and Project Orbis applied
- b: sBLA to convert Accelerated Approval to regular approval
- c: Accelerated Assessment granted
- d: sNDA to convert conditional approval to full approval

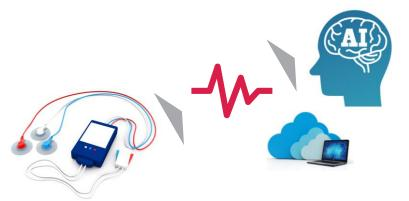


## PROGRESS IN Rx+ PROGRAM (1/2): DEVELOPMENT OF AI-BASED PROGRAM FOR HOLTER ANALYSIS DEVICES



Developed an Al-based data analysis algorithm for Holter ECG test through research collaboration with M. Heart

- Developed an efficient analytical algorithm with low computer load (patent pending)
- Data described in accordance with MFER, an international standard, can be analyzed in the cloud regardless of type of Holter monitor
- Received certification as a medical device program in Mar 2021 and scheduled to be commercialized (implemented into ECG analysis service of M. Heart) in FY2021
- The next version with improved accuracy and efficiency will be developed through deep learning utilizing ECG data obtained clinically



Brand name	My Holter II
Classification	Class II (Controlled medical devices)
Certification No.	303AGBZX00015000





# PROGRESS IN Rx+ PROGRAM (2/2): KEY EVENTS EXPECTED IN FY2021



Sphere *	Program	Expected key event
Chronic disease progression prevention	Fitness service for exercise support (Fit-eNce)	Initiation of pilot marketing for at-home service
	Smartphone game application for exercise support	Initiation of pilot marketing
	BlueStar	Initiation of clinical study (Japan)
	Program for Holter analysis devices (My Holter II)	Commercialization of service
Patient outcome maximization	ASP5354	Topline results for Phase 2 study



<sup>\*</sup> Business areas to focus on for realization of Rx+ Story

## SUSTAINABILITY: ACCESS TO HEALTH



## A new collaborative research agreement with TB Alliance to identify lead compounds for the treatment of tuberculosis



- Astellas and TB Alliance have conducted joint research for exploration of new compounds for Mycobacterium tuberculosis since Oct 2017
- This new joint research aims to identify lead compounds with improved pharmacological activity, pharmacokinetics, and safety by utilizing multiple hit compounds obtained from the exploration research
- Funded by the Global Health Innovative Technology Fund

#### **Position on Access to Health**

- Efforts to create innovative medicines and medical solution, and deliver them to patients
- Identified four areas, "creating innovation", "enhancing availability", "strengthening healthcare system" and "improving health literacy"

### Other initiatives for "creating innovation"

- Participated in a project regarding the development of pediatric formulation for schistosomiasis as a research and development project pursuing social benefits
- Working on various initiatives to improve Access to Health through collaboration with external partners

### Acceleration to drive Access to Health activities

 "Sustainability" will form one of the strategic goals in the new Corporate Strategic Plan, and Access to Health will be the core piece



# **AGENDA**

FY2020 Consolidated Financial Results
FY2021 Forecasts

II Initiatives for Sustainable Growth

Review of Corporate Strategic Plan 2018



# REVIEW OF CORPORATE STRATEGIC PLAN 2018 (STRATEGIC PART)

Initiatives aiming at 3 Strategic Goals advancing as planned. Building a foundation to create innovative treatments

## Strategic Goal 1

# Maximizing Product VALUE and Operational Excellence

#### **Maximizing Product VALUE**

- ✓ Sales of XTANDI and mirabegron steadily increased. XTANDI's growth exceeded original expectations
- ✓ Continued launches of new products in Japan
- √ 6 post-PoC projects: Achieved important milestones as planned. Successful launches of XOSPATA, PADCEV, Evrenzo and positive initial uptake

#### **Operational Excellence**

✓ Prioritize sales promotion expenses and promote global procurement efficiencies and travel cost reduction (Approx. 50.0 bil. yen\* profit improvement)

\* Cumulative total of FY2018-FY2020

## Strategic Goal 2

# Evolving How We Create VALUE - With Focus Area Approach -

- √ Progressed clinical programs in the designated Primary Focus
- Strengthened capabilities by collaborations and acquisitions to continuously produce innovative projects
- ✓ Enhanced utilization of innovative platforms among multiple Primary Focus and produced multiple promising projects

## Strategic Goal 3

#### **Developing Rx+ Programs**

- ✓ Progressed toward establishment of a foundation for Rx+ business
- Achieved partnerships with various technologies from different fields
- Successfully advanced multiple programs toward commercialization



## PROGRESS IN 6 POST-POC PROJECTS

Achieved all the targeted submission goals in Strategic Plan 2018

and obtained the global approvals

As of Apr 2021 (Progress since May 2018 ())

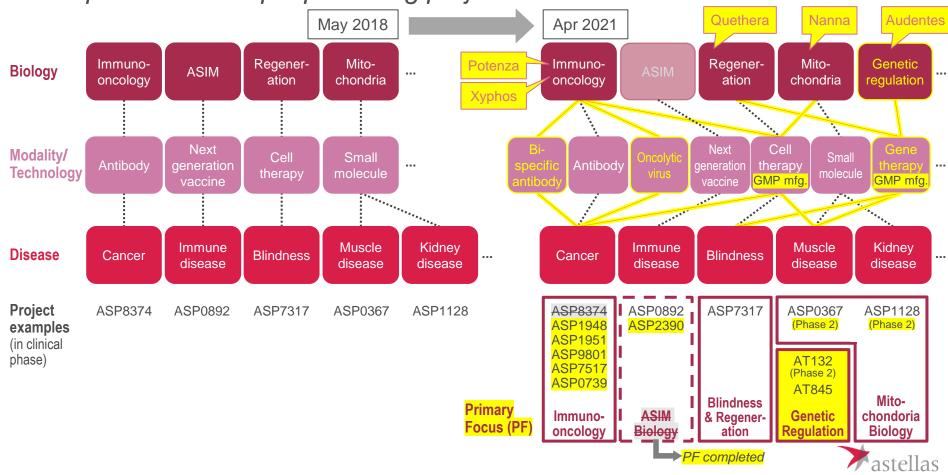
As of Apr 2021 (No update in phase since May 2018)

				ase	,
Project	Indication	Phase 2	Phase 3	Filed	Approved
enzalutamide	M1 CRPC			0	► CN
	M0 CRPC			0	→ US, EU, CN
	M1 CSPC		0	<b>→</b> EU	──► US, JP
	M0 CSPC				
gilteritinib	Refractory and relapsed AML		0		<b>→</b> JP, U\$, EU,
	AML, 1st line, intensive chemo eligible	0	<b></b>		
	AML, 1st line, intensive chemo ineligible		Phase	3 study stopped	due to futility
	AML, post-HSCT maintenance				
	AML, post-chemo maintenance				
enfortumab vedotin	mUC, pretreated			► EU, C	JP US
	mUC, previously untreated (1st line)	0	→•		
	Muscle-invasive bladder cancer				
	Other solid tumors				
zolbetuximab	Gastric and GEJ adenocarcinoma				
	Pancreatic adenocarcinoma				
roxadustat	Anemia associated with CKD		0	<b>→</b> EU	<b>→</b> JP
	Chemotherapy-induced anemia				
fezolinetant	VMS associated with menopause	0	<b>→</b> Prima	ry endpoints met	in US & EU pivotal studies

# PROGRESS IN FOCUS AREA APPROACH (1/2): ORGANIC APPLICATION AMONG MULTIPLE PRIMARY FOCUS



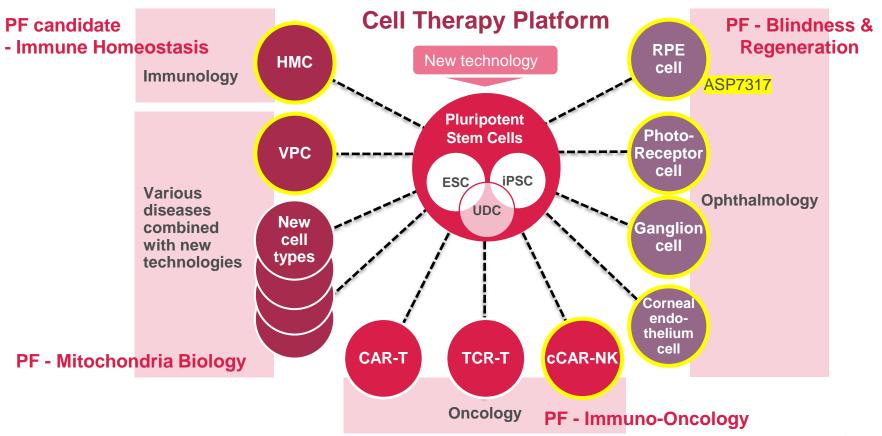
Enhanced utilization of innovative platforms among multiple Primary Focus and produced multiple promising projects





25

Established cell differentiation protocols in multiple projects



Yellow: Cell differentiation protocols established



## PROGRESS IN Rx+ PROGRAM



## Steadily progressed to establish a solid foundation

- √ Formulated Rx+ Story (strategic direction of Rx+ business creation)
- ✓ Established a US base for Rx+ business

Successfully advanced multiple programs toward commercialization



#### Service and smartphone application for exercise support

- Initiated pilot marketing of a science-based exercise support service "Fit-eNce"
- Entered into agreement with BANDAI NAMCO Entertainment to co-develop and co-commercialize smartphone exercise support application
- Launched "Health Mock Lab.", a virtual framework for industry-academia collaboration

### **Digital therapeutics**

· Entered into a strategic alliance with Welldoc to develop and commercialize digital therapeutics

#### Support ecosystem for patients with heart disease

 Developed a program for Holter analysis devices "My Holter II" through research collaboration with M. Heart and received certification as a class II medical device program



#### **Image-guided precision surgery**

- ASP5354: FSFT in Phase 2 study (US)
- ASP5354: Received FDA Fast Track Designation

#### Theranostics\* utilizing radioisotope-labeled antibodies

· Entered into a research collaboration for molecular targeted radiotherapies with Actinium Pharmaceuticals



### Ultra-small implantable medical devices

Completed acquisition of iota Biosciences



<sup>\*</sup> The term that combines "Therapeutics" and "Diagnostics". Treatment protocol or concept in which healthcare professionals assess lesion sites and simultaneously determine the appropriate treatment for each patient FSFT: First subject first treatment, FDA: Food and Drug Administration

# REVIEW OF CORPORATE STRATEGIC PLAN 2018 (FINANCIAL PART) (1/2)

Revenue was behind original forecast, but achieved Core OP margin including investment for sustainable growth

(billion yen)

Indicators	FY2017 ACT	FY2020 ACT
Revenue	1,300.3	1,249.5
R&D investment	220.8	224.5
Core OP	268.7 20.7%	251.4 20.1%
Core EPS	100.64 yen	113.03 yen

	(10111111111111111111111111111111111111
	Y2020 Guidance nnounced in May 2018)
×	FY2017 level
0	More than 200.0 billion yen
0	Core OP margin 20%
0	Exceed FY2017



# REVIEW OF CORPORATE STRATEGIC PLAN 2018 (FINANCIAL PART) (2/2)

Product portfolio has changed in 3 years and sales of main products and new products grew significantly.

Negative impact from LOE/ transfer of sales and distribution has almost ended.

Aiming for mid- to long-term growth trend during the next corporate strategic plan

#### Revenue trend





# FY2020: REVENUE BY REGION

(billion yen)	FY2019	FY2020	Change (%)
Japan	345.4	279.1	-19.2%
United States	443.5	473.2	+6.7%
Established Markets	296.1	293.2	-1.0%
Greater China	60.4	59.3	-1.8%
International Markets	134.8	111.1	-17.6%

Established Markets: Europe, Canada, Australia Greater China: China, Hong Kong, Taiwan

International Markets: Russia, Latin America, Middle East, Africa, South East Asia, South Asia, Korea, Export sales, etc.



# FY2020: SALES OF MAIN PRODUCTS

(billion yen)	FY2019	FY2020	Change	CER growth	FY2020 FCST *
XTANDI	400.0	458.4	+14.6%	+15.3%	464.6
XOSPATA	14.3	23.8	+67.2%	+68.3%	23.1
PADCEV	1.8	12.8	+607.3%	-	13.0
Evrenzo	0.2	1.1	-	-	
mirabegron	161.6	163.6	+1.2%	+2.3%	167.9
New products in Japan	61.2	70.5	+15.3%	-	
Prograf	192.9	182.7	-5.3%	-5.9%	182.0



## FY2020 ACTUAL: FX RATE

## Average rate for the period

Currency	FY2019	FY2020	Change
USD	109 yen	106 yen	-3 yen
EUR	121 yen	124 yen	+3 yen

## Change in closing rate from previous fiscal year end

Currency	FY2019	FY2020
USD	-2 yen	+2 yen
EUR	-5 yen	+10 yen

### <Impact of exchange rate on financial results>

- 4.6 billion yen decrease in revenue, 7.3 billion yen decrease in core OP
- FX impact on elimination of unrealized gain: COGs ratio +0.8 ppt



# FY2021 FCST: FX RATE & FX SENSITIVITY

### Average rate for the period

Currency	FY2020	FY2021 FCST	change
USD	106 yen	110 yen	+4 yen
EUR	124 yen	130 yen	+6 yen

### Change in closing rate from the previous FY end

Currency	FY2020	FY2021 FCST
USD	+2 yen	-1 yen
EUR	+10 yen	+0 yen

### Estimated FX sensitivity of FY2021 forecast by 1 yen appreciation

Currency	Average rate 1 yen higher than assumption		Year-end rate 1 yen higher than assumption
	Revenue	Core OP	Core OP
USD	Approx6.3 bil. yen	Approx1.3 bil. yen	Approx. +0.6 bil. yen
EUR	Approx2.9 bil. yen	Approx1.4 bil. yen	Approx. +0.3 bil. yen



# BALANCE SHEET & CASH FLOW HIGHLIGHTS

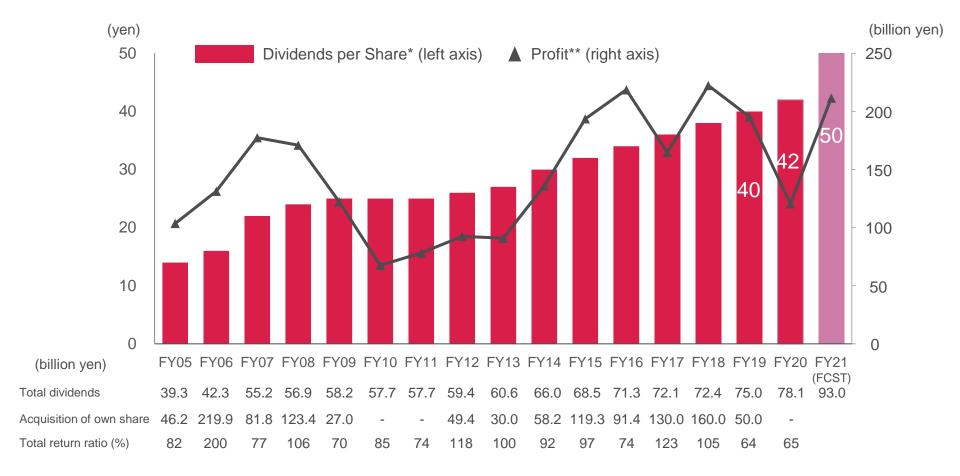
(billion yen)	FY2019 end	FY2020 end
Total assets	2,315.2	2,273.6
Cash and cash equivalents	318.4	326.1
Total equity attributable to owners of the parent Equity ratio (%)	1,289.2 55.7%	1,386.1 61.0%

(billion yen)	FY2019	FY2020
Cash flows from operating activities	222.0	306.8
Cash flows from investing activities	-389.8	-81.9
Free cash flows	-167.8	224.9
Cash flows from financing activities	181.1	-229.5
Bonds and short-term borrowings	326.0	-206.0
Proceeds from long-term borrowings	-	80.0
Dividends paid	-73.5	-76.2

Balance of bonds and borrowings: 200.0 billion yen (Decreased by 126.0 billion yen from FY2019 end)



## DETAILS OF SHAREHOLDER RETURNS





<sup>\*</sup> The Company conducted a stock split of common stock at a ratio of 5 for 1 with an effective date of April 1, 2014, Figures are calculated based on the number of shares issued after the stock split (excluding treasury shares) on the assumption that the stock split was conducted at the beginning of fiscal year 2005.

<sup>\*\*</sup> From fiscal year 2013, figures are in accordance with International Financial Reporting Standards (IFRS)

## ROBUST PIPELINE OF ASTELLAS

Phase 2 Phase 1 Phase 3 Filed ASP1948/PTZ-329 zolbetuximab enzalutamide enzalutamide (M1 CSPC: EU) (Pancreatic adenocarcinoma) (M0 CSPC, M1 CSPC: China) ASP1951/PTZ-522 enfortumab vedotin enfortumab vedotin gilteritinib (Other solid tumors) (mUC, pretreated: US [sBLA], EU, JP) (Earlier-stage AML, Pediatric use) ASP9801 ASP1128/MA-0217 roxadustat enfortumab vedotin ASP7517 (Acute kidney injury) (Anemia associated with CKD: EU) (mUC previously untreated, MIBC) ASP3772 ASP0739 tacrolimus (Pneumococcal disease) zolbetuximab (Lung transplantation: US) (Gastric and GEJ adenocarcinoma) FX-322 ASP7317 (Sensorineural hearing loss) peficitinib ASP0892 (Rheumatoid arthritis: China) resamirigene bilparvovec /AT132 (XLMTM) mirabegron ASP0367/MA-0211 (Pediatric use: EU) (Duchenne muscular dystrophy) ASP0367/MA-0211 (Primary mitochondrial myopathies) fezolinetant ASP2390 bleselumab (VMS associated with menopause) ASP0598 (rFSGS) roxadustat AT845 (Chemotherapy-induced anemia) isavuconazole ASP8062 (Pediatric use: US) (Alcohol use disorder) ASP8062 ASP1617 (Opioid use disorder)

Projects with Focus Area approach (excluding Immuno-oncology projects)

Please refer to R&D pipeline list for details including target disease



# PROGRESS IN OVERALL PIPELINE

Phase 1 Entry to Approval since Q3/FY2020 Financial Results Announcement in Jan 2021

## Phase 1 Entry

Phase 2 Entry

Opioid use disorder

**ASP8062** 

Phase 3 Entry

#### **Filing**

#### enfortumab vedotin

Locally advanced or metastatic urothelial cancer, PD-1/PD-L1 inhibitor pretreated and cisplatin-ineligible: US

#### enfortumab vedotin

Locally advanced or metastatic urothelial cancer, PD-1/PD-L1 inhibitor and platinum-containing chemotherapy pretreated: EU

#### enfortumab vedotin

Locally advanced or metastatic urothelial cancer, progressed after anti-cancer medication: JP

## **Approval**

#### gilteritinib

Relapsed or refractory acute myeloid leukemia with a FLT3 mutation: China

#### mirabegron

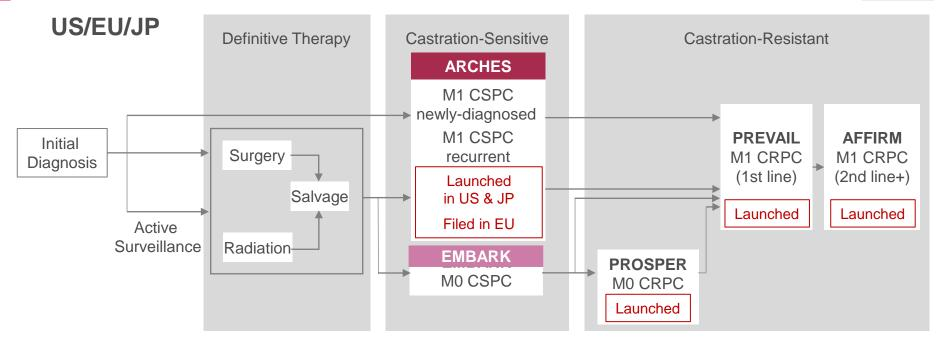
Neurogenic detrusor overactivity in pediatric patients aged three years and older: US

Note: Phase 1 entry is defined as confirmation of IND open. Phase transition is defined by approval of company decision body for entering to next clinical phase. Filing is defined as submission of application to health authorities.

Discontinuation is defined by the decision of company decision body



# ENZALUTAMIDE: ANDROGEN RECEPTOR INHIBITOR (1/2)



P3: ARCHES	M1 CSPC	Combo with ADT, vs. placebo		Approved in US in Dec 2019 and in JP in May 2020 Filed in EU in Jul 2019 and CHMP positive opinion received in Mar 2021
P3: EMBARK	M0 CSPC	Combo with ADT, vs. placebo	n=1,068	Enrollment completed

China

- M1 CRPC: Approved in Nov 2019 and launched in Mar 2020
- M0 CRPC: Approved in Nov 2020
- M1 CSPC: Enrollment completed in Phase 3 China-ARCHES study



# ENZALUTAMIDE (2/2): PHASE 3 STUDY DATA BY DISEASE STAGE

Continued potential in earlier lines with consistent survival benefit and longer duration of treatment

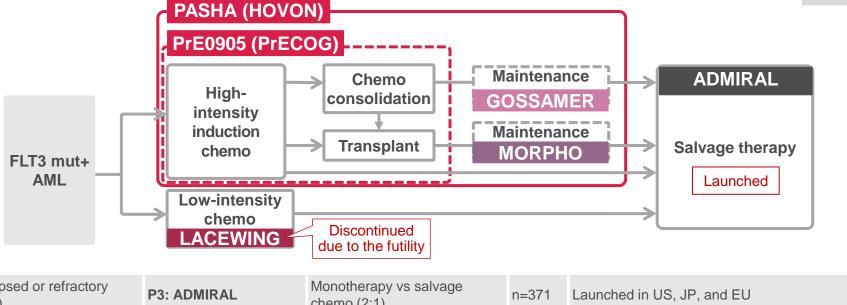
	Early stag	е				Late stage	
Disease	Castra	ation-sensitive (	CSPC)	Castration-resistant (CRPC)			
stage	МО	М	1	МО	M1 (pre-chemo)	M1 (post-chemo)	
Phase 3 study	EMBARK	ARCHES	ENZAMET	PROSPER	PREVAIL	AFFIRM	
Control	Placebo	Placebo	Conventional NSAA	Placebo	Placebo	Placebo	
Primary endpoint	MFS (Ongoing)	✓ rPFS HR 0.39	- , ,	✓ MFS HR 0.29	<ul><li>✓ rPFS</li><li>HR 0.17</li><li>✓ OS</li><li>HR 0.71*</li></ul>	✓ OS HR 0.63	
OS	(Ongoing)	(Not reached)	<b>✓</b> HR 0.67	<b>✓</b> HR 0.73	<b>✓</b> HR 0.77	<b>✓</b> HR 0.63	
DoT	(Ongoing)	(Not reached)	29.5 months	✓ 33.9 months	✓ 17.5 months	✓ 8.3 months	



✓: Data obtained, \*: Prespecified interim analysis



# GILTERITINIB: FLT3 INHIBITOR



Relapsed or refractory (R/R)	P3: ADMIRAL	Monotherapy vs salvage chemo (2:1)	n=371	Launched in US, JP, and EU
Newly diagnosed	P3: PASHA (HOVON)	Combo with high intensity	n=768	FSFT: Dec 2019 (Sponsor: HOVON)
(intensive chemo eligible)	P2: PrE0905 (PrECOG)	chemo gilteritinib vs. midostaurin (1:1)	n=179	FSFT: Dec 2019 (Sponsor: PrECOG, LLC.)
Newly diagnosed (intensive chemo ineligible)	P3: LACEWING	Combo with azacitidine vs. azacitidine alone (2:1)	n=146	Discontinued due to the futility based on the planned interim analysis
Post-HSCT maintenance	P3: MORPHO	Monotherapy vs. placebo (1:1)	n=346	Enrollment completed Collaborating with BMT-CTN
Post-chemo maintenance	P2: GOSSAMER	Monotherapy vs. placebo (2:1)	n=98	Enrollment completed

China

R/R AML: Conditional approval obtained in Jan 2021, based on ADMIRAL study data (full approval contingent on COMMODORE study data) and launched in Apr 2021. Phase 3 COMMODORE study (including China and other countries) stopped due to efficacy based on the planned interim analysis



#### 41

# ENFORTUMAB VEDOTIN (EV): NECTIN-4 TARGETED ADC (1/9)

#### For urothelial cancer

0. 0. 0. 0. 0. 0. 0. 0. 0. 0. 0. 0. 0. 0			
P3: EV-301	mUC, Platinum and PD-1/L1 inhibitor pretreated; EV mono vs. Chemo	n=608	Primary endpoint (OS) met ( <u>data presented at</u> ASCO GU 2021 and published in NEJM). Filed in US (sBLA) in Feb 2021, in EU and JP in Mar 2021
P3: EV-302	mUC, Previously untreated, Platinum-eligible; EV + Pembro vs. Chemo	n=760	FSFT: Apr 2020
P3: EV-303 /KEYNOTE-905	MIBC, Cis-ineligible; Pembro +/- EV (perioperative) + RC vs. RC alone	n=836	FSFT in Pembro + EV arm: Dec 2020
P3: EV-304 /KEYNOTE-B15	MIBC, Cis-eligible; EV+Pembro (perioperative) + RC vs. Chemo (neoadjuvant) + RC	n=784	To start in Q1 FY2021
P2: EV-201	mUC, PD-1/L1 inhibitor pretreated; EV mono Cohort 1: Platinum pretreated Cohort 2: Platinum naïve and cis-ineligible	n=219	Cohort 1: Approved (under the Accelerated Approval program) and launched in US in Dec 2019  Cohort 2: Obtained positive ORR (data presented at ASCO GU 2021). Filed in US (sBLA) in Feb 2021
P1b/2: EV-103	Cohorts A - G and K (mUC): A-G: Combo with Pembro and other chemo K: EV mono vs. EV + Pembro Cohorts H, J and L (MIBC, Cis-ineligible, + RC): H: EV mono (neoadjuvant) J (optional): EV+Pembro (neoadjuvant) L: EV mono (perioperative)	n=457	Enrollment ongoing in Cohort K and L
P2: EV-203	<bridging china="" in="" study=""> mUC, Platinum and PD-1/L1 inhibitor pretreated; EV mono</bridging>	n≈40	Currently under preparation (IND approved)

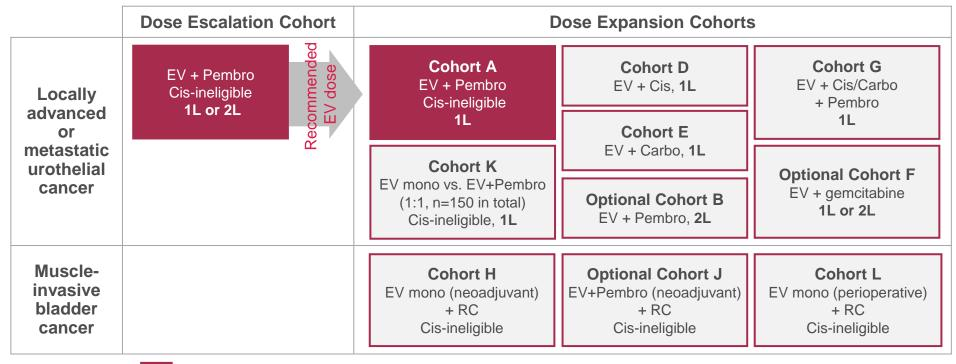
#### For other solid tumors

UDI/UED2 broast capear Triple pogetive broast capear





# ENFORTUMAB VEDOTIN (EV) (2/9): PHASE 1b/2 EV-103 STUDY DESIGN



Results from cis-ineligible and 1L in these cohorts presented at ESMO 2019 and ASCO GU 2020

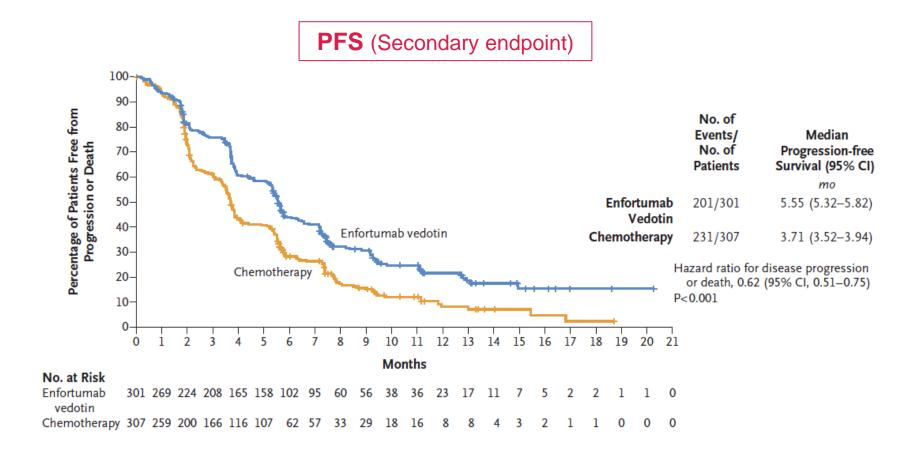
Data from Cohort K, along with other data from the EV-103 study evaluating EV combined with pembrolizumab as first-line therapy for cisplatin-ineligible patients, could potentially support registration under Accelerated Approval regulations in US



(EV-103 study is sponsored by Seagen) \*\* astellas



# ENFORTUMAB VEDOTIN (3/9): PHASE 3 EV-301 STUDY RESULTS - EFFICACY







# ENFORTUMAB VEDOTIN (EV) (4/9): PHASE 3 EV-301 STUDY RESULTS - SAFETY

## Safety profile was consistent with prior EV studies

TRAE	No. of patients (%)					
Any grade in ≥ 20% of patients	EV (n	=296)	Chemo	<b>Chemo</b> (n=291)		
and ≥ Grade 3 in ≥ 5% of patients	Any grade	≥ Grade 3	Any grade	≥ Grade 3		
Any adverse event	278 (93.9)	152 (51.4)	267 (91.8)	145 (49.8)		
Alopecia	134 (45.3)	0	106 (36.4)	0		
Peripheral sensory neuropathy	100 (33.8)	9 (3.0)	62 (21.3)	6 (2.1)		
Pruritus	95 (32.1)	4 (1.4)	13 (4.5)	0		
Fatigue	92 (31.1)	19 (6.4)	66 (22.7)	13 (4.5)		
Decreased appetite	91 (30.7)	9 (3.0)	68 (23.4)	5 (1.7)		
Diarrhea	72 (24.3)	10 (3.4)	48 (16.5)	5 (1.7)		
Dysgeusia	72 (24.3)	0	21 (7.2)	0		
Nausea	67 (22.6)	3 (1.0)	63 (21.6)	4 (1.4)		
Maculopapular rash	48 (16.2)	22 (7.4)	5 (1.7)	0		
Anemia	34 (11.5)	8 (2.7)	59 (20.3)	22 (7.6)		
Decreased neutrophil count	30 (10.1)	18 (6.1)	49 (16.8)	39 (13.4)		
Neutropenia	20 (6.8)	14 (4.7)	24 (8.2)	18 (6.2)		
Decrease white-cell count	16 (5.4)	4 (1.4)	31 (10.7)	20 (6.9)		
Febrile neutropenia	2 (0.7)	2 (0.7)	16 (5.5)	16 (5.5)		

- ≥ Grade 3 TRAEs were experienced by approx.
   50% of patients in both arms
- Adverse events of special interest (e.g., skin reactions, peripheral neuropathy, and hyperglycemia) were generally mild/moderate in severity and consistent with those reported in prior studies





# ENFORTUMAB VEDOTIN (5/9): PHASE 2 EV-201 STUDY COHORT 2 RESULTS - EFFICACY (1)

### **ORR** (Primary endpoint)

ORR per RECIST v1.1 assessed by BICR	Patients (%) (n=89)					
Confirmed ORR 95% CI	<b>52</b> (40.8, 62.4)					
Best Overall Response per RECIST v1.1						
Complete response	20					
Partial response	31					
Stable disease	30					
Progressive disease	9					
Not evaluable *	9					

<sup>\*</sup> Includes five subjects who did not have response assessment post-baseline, two subjects whose post-baseline assessment did not meet the minimum interval requirement for stable disease, and one subject whose response cannot be assessed due to incomplete anatomy.

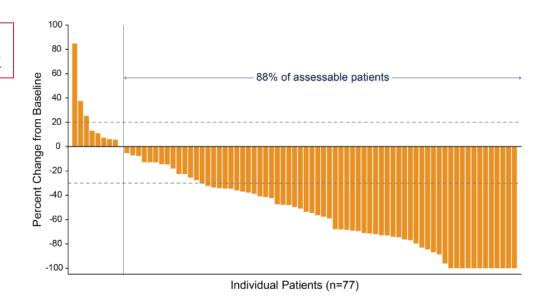




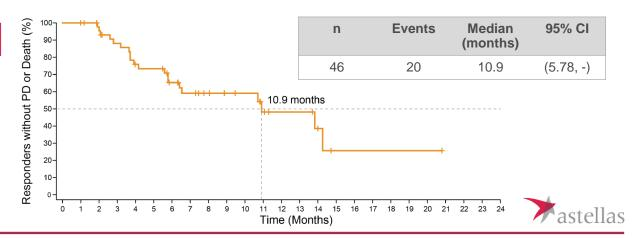
# ENFORTUMAB VEDOTIN (6/9): PHASE 2 EV-201 STUDY COHORT 2 RESULTS - EFFICACY (2)

# Change in tumor measurements per BICR

Data are not available for 12 subjects due to no response assessment post-baseline (n=5), incomplete assessment of target lesions post-baseline (n=1), or no measurable disease at baseline per BICR (n=6)



DoR per BICR





# ENFORTUMAB VEDOTIN (EV) (7/9): PHASE 2 EV-201 STUDY COHORT 2 RESULTS - SAFETY

## Safety profile was consistent with prior EV studies

TRAE  Any grade in ≥ 20% of patients	No. of patients (%) (n=89)			
and ≥ Grade 3 in ≥ 5% of patients	Any grade	≥ Grade 3		
Overall TRAEs	86 (97)	49 (55)		
Alopecia	45 (51)	-		
Peripheral sensory neuropathy	42 (47)	3 (3)		
Fatigue	30 (34)	6 (7)		
Decreased appetite	29 (33)	5 (6)		
Pruritus	27 (30)	3 (3)		
Rash maculo-papular	27 (30)	7 (8)		
Dysgeusia	24 (27)	-		
Weight decreased	23 (26)	1 (1)		
Anemia	22 (25)	5 (6)		
Diarrhea	20 (22)	5 (6)		
Nausea	20 (22)	1 (1)		
Neutropenia	11 (12)	8 (9)		
Hyperglycemia	8 (9)	5 (6)		
Lipase increased	7 (8)	5 (6)		

- ≥ Grade 3 TRAEs of interest included skin reactions (17%), peripheral neuropathy (8%) and hyperglycemia (6%)
- Four deaths were reported as treatment-related by investigators in patients aged 75 years and older with multiple comorbidities





# ENFORTUMAB VEDOTIN (EV) (8/9): STUDY DATA BY DISEASE STAGE

	Early stage							Late stage
		ВС				mUC		Lute stage
Disease	Surgery eligible		Previou	ısly untreated (fi	rst line)	PD-1/L1 inhibitor pretreated		
stage	Cis- eligible	Cis- ineligible	Platinum eligible	Cis-ineligible		Platinum naïve and cis-ineligible	Platinur	n pretreated
Study phase	Phase 3	Phase 3	Phase 3	Phase 1b/2	Phase 1b/2	Phase 2	Phase 2	Phase 3
Study No.	KN-B15 / EV-304	KN-905 / EV-303	EV-302	EV-103 Cohort K	EV-103 Cohort A & Others	EV-201 Cohort 2	EV-201 Cohort 1	EV-301
No. of subjects	734 (2 arms)	836 (3 arms)	760 (2 arms)	150 (2 arms)	45	89	125	608 (2 arms)
EV regimen	Combo w/ Pembro (perioperative)	Combo w/ Pembro (perioperative)	Combo w/ Pembro	Mono vs. Combo w/ Pembro	Combo w/ Pembro	Mono	Mono	Mono
Control	Chemo (neoadjuvant)	SoC	Chemo	n/a	n/a	n/a	n/a	Chemo
Primary endpoint	pCR & EFS	pCR & EFS	PFS & OS	ORR	✓ ORR ** 73% (CR 16%)	✓ ORR 52% (CR 20%)	✓ ORR 44% (CR 12%)	✓ OS * HR 0.70
os	(To be started soon)	(Ongoing)	(Ongoing)	(Ongoing)	(Not reached)	(14.7 mos)	(12.4 mos) **	✓ HR 0.70 * (12.9 mos vs.9 mos)
PFS	(To be started soon)	(Ongoing)	(Ongoing)	(Ongoing)	(Not reached)	(5.8 mos)	(5.8 mos)	✓ HR 0.62 *  (5.6 mos vs.3.7 mos)
ORR	(To be started soon)	(Ongoing)	(Ongoing)	(Ongoing)	<b>✓</b> 73% ** (CR 16%)	✓ 52% (CR 20%)	✓ 44% (CR 12%)	✓ 41% vs.18% * (CR 4.9% vs.2.7%)
DoR	(To be started soon)	(Ongoing)	(Ongoing)	(Ongoing)	(Not reached)	<b>✓</b> 10.9 mos	<b>✓</b> 7.6 mos	✓ 7.39 mos vs. 8.11 mos *

**Seagen** 

✓: Data obtained, \*: Prespecified interim analysis, \*\*: Updated data, Yellow: Data recently disclosed



# ENFORTUMAB VEDOTIN (9/9): NUMBER OF UC PATIENTS

		MIBC		mUC	
Urothelial cancer (Annual)	All stages (Incidence)	Post- cystectomy	Total (Incident Drug treated + Newly (1L) recurrent)		Drug treated (2L+*)
US	83,000	20,000	20,700	<u>15,600</u>	<u>8,500</u>
EU5	120,000	32,000	29,600	28,000	13,600
JP	46,000	<u>11,500</u>	10,500	<u>7,500</u>	3,800
China (urban)	<u>54,000</u>	14,000	30,000	<u>25,000</u>	12,300

Number of drug-treated patients expected to rise after new drug launch



\* 2L+: Platinum and/or PD-1/L1 inhibitor pretreated astellas



# ZOLBETUXIMAB: ANTI-CLAUDIN 18.2 MONOCLONAL ANTIBODY

#### **Target: Claudin 18.2**

- Claudin is a major structural component of tight junctions and seals intercellular space in epithelial sheets
- Broadly expressed in various cancer types
  - √ ~70% of gastric tumors; ~30% of these meet the eligibility criteria for the ongoing Phase 3 studies
  - √ ~60% of primary pancreatic adenocarcinomas; approx. 20% of these meet the eligibility criteria for the ongoing Phase 2 study

# Gastric and gastroesophageal junction (GEJ) adenocarcinoma

- Target patient population: locally advanced and metastatic gastric and GEJ adenocarcinoma with high Claudin 18.2 expression
- Gastric cancer is the third leading cause of cancer death worldwide <sup>1</sup>
- Overall 5-year survival rate for metastatic gastric and GEJ cancer is under 20% <sup>2,3</sup>
- Median overall survival for Stage IV gastric cancer is 10-15 months <sup>4,5</sup>

	P3: SPOTLIGHT First line, combo with mFOLFOX6, vs. placebo		n=550	FSFT: Oct 2018
Gastric and GEJ	P3: GLOW	First line, combo with CAPOX, vs. placebo	n=500	FSFT: Jan 2019
adenocarcinoma	P2: ILUSTRO	Cohort 1: Third or later line, zolbetuximab monotherapy Cohort 2: First line, combo with mFOLFOX6 Cohort 3: Third or later line, combo with pembrolizumab	n=112	FSFT: Sep 2018
Pancreatic adenocarcinoma	P2	Combo with nab-paclitaxel and gemcitabine, vs. placebo	n=141	FSFT: May 2019



## FEZOLINETANT: NK3 RECEPTOR ANTAGONIST

# VMS has a significant negative impact on quality of life

- Physical symptoms include hot flashes and sweating/night sweats, which can impact sleep.
- Physical symptoms lead to emotional impact including embarrassment, irritability, anxiety, and sadness
- Symptoms have a negative impact on multiple aspects of everyday life <sup>1</sup>

## Women's Health Initiative (WHI) Study <sup>2</sup>

- Initial data analyses showed an association between chronic HRT use and increased risk of cardiovascular disease and cancer
- Since WHI's findings, no replacement for HRT with similar efficacy and no significant safety concern, resulting in significant unmet medical needs

#### **US and EU**

P3: SKYLIGHT 1	Woderate to severe vivio associated with menopadse,	n=527	Primary endpoints met (12w DB period topline results)
P3: SKYLIGHT 2	The first 12 weeks: DB, 30 mg vs. 45 mg vs. placebo (1:1:1) The last 40 weeks: Active extension treatment period, 30 mg or 45 mg	n-500	Primary endpoints met (12w DB period topline results)
P3: SKYLIGHT 4	VMS associated with menopause; 52 weeks: DB, 30 mg vs. 45 mg vs. placebo (1:1:1)		Enrollment completed
Asia /assaut fan	I a se a s		

#### Asia (except for Japan)

P3: MOONLIGHT 1	Moderate to severe VMS associated with menopause; The first 12 weeks: DB, 30 mg vs. placebo (1:1) The last 12 weeks: Active extension treatment period, 30 mg	n=300	FSFT: Apr 2020
P3: MOONLIGHT 3	VMS associated with menopause; open label, 30 mg for 52 weeks	n=150	FSFT: Aug 2020

#### **JP:** Independent development plan under preparation

# AT132 (RESAMIRIGENE BILPARVOVEC): rAAV8-Des-hMTM1



#### **Characteristics of AT132**

- Lead program in the gene therapy pipeline of Audentes Therapeutics, acquired by Astellas in Jan 2020
- Designed to deliver a functional copy of human MTM1 gene by AAV8 to transfect and express myotubularin in skeletal muscle cells
- Regulatory designations granted:
  - ✓ <US> RMAT, Rare Pediatric Disease, Fast Track, and Orphan Drug designations
  - ✓ <EU> PRIME and Orphan Drug designations

#### X-linked myotubular myopathy (XLMTM)

- Rare neuromuscular disease with X-linked, loss of function mutations in MTM1 gene
  - ✓ Approximately 1 in 40,000 to 50,000 newborn males
  - ✓ Estimated 50% mortality by 18 months
- > 80% require ventilator support
- Motor milestones substantially delayed
- No treatment available; supportive care only

ASPIRO (clinical study for registration in XLMTM patients)

n=26

Clinical hold lifted by FDA in Dec 2020. Clinical trial re-start activities underway Discussions planned on the path forward toward global registration filings



# PROGRESS IN FOCUS AREA APPROACH:





Cell Therapy: Astellas Institute for Regenerative

**Medicine (AIRM)** 

astellas vastellas

April 2020 in operation

Westborough, Massachusetts, US

- A complex of research, CMC/manufacturing, and clinical development, optimized for the promotion of cell therapy
- CMC/GMP manufacturing occupy half of 24,000 m<sup>2</sup>
- 7 GMP clean rooms complied with US/EU/JP regulations. Expandable for future demands
- Independent air controlling system for clean rooms, enabling production of different cell types in parallel

#### **Cell Drug Substance Manufacturing**

- 10 years' experiences of PSC-derived cell therapy and GMP manufacturing cultivated as a pioneer
- Accumulated regulatory know-how accumulated through interactions with regulatory authorities
- Now promoting GMP manufacturing with protocols optimized for each cell type

#### **Cell Drug Product Manufacturing**

- Experience in supplying CTM to US and UK
- Plans to expand our capabilities as a center of future supply chain (DP shipping)

Gene Therapy: Astellas Gene Therapies
(Audentes Therapeutics)



South San Francisco, California, US

- Internal AAV manufacturing capability provides self sufficiency from research to commercial
- Capabilities to expand to support future AAV manufacturing and supply chain needs

#### **AAV Drug Substance Manufacturing**

- Suspension bioreactor systems at 1,000L (2x500L) scale
- AAV production supports clinical-stage GMP material with preparations in place for AT132 commercial launch

#### **AAV Drug Product (DP) Manufacturing**

- All AAV DP batches filled in-house (no CMO reliance)
- Capacity to support all CoE programs in the future

This fully approved capital project is currently under construction in Sanford, North Carolina.

Scheduled to be operational and GMP ready by mid 2022. First phase provides 4,000L of bioreactor capacity

# ON THE FOREFRONT OF HEALTHCARE CHANGE

